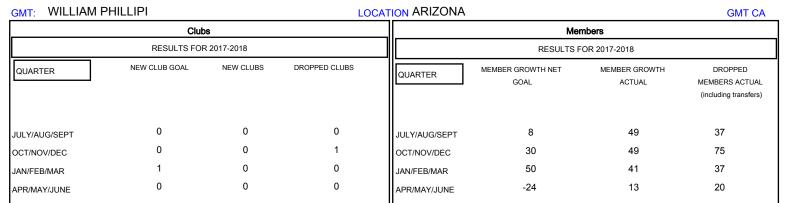
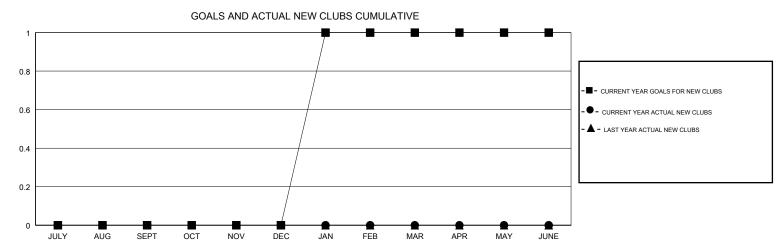


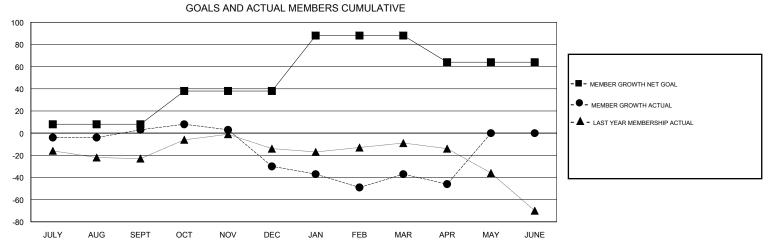
MONTHLY MEMBERSHIP PROGRESS REPORT

District 21 B

Results as of: 04/30/2018







| DROPPED CLUBS: 1 | | 30 CLUBS OF 43 ADDED 1 OR MORE NEW MEMBERS | GENDER DISTRIBUTION MALE 677 (55.54%) FEMALE 542 (44.46%) | |
|------------------|-----|---|---|-----|
| DROPPED MEMBERS | | | Women Percentage Fiscal Year Goal: 44% | |
| DECEASED | 21 | CLICK HERE FOR CUMULATIVE MEMBERSHIP DATA | TOTAL FAMILY UNIT MEMBERS | 335 |
| CLUB CANCELLED | 13 | | | 170 |
| OTHER | 135 | | FAMILY MEMBERS PAYING HALF 1 DUES | |
| TOTAL | 169 | | | |